

# LINN bench





Design by Pent Talvet iseasi In the creation of this new bench we set the goal of nothing less than reaching the greatest comfort and elegance, worthy of a modern city.

Our approach was to make the bench look selfless and obvious at first glance but appear beautiful to the attentive upon a closer look, while surprising with its snugness while seated.

Having these ideals in our minds – Linn was born. Being classy enough and completely free of excess, Linn is ideal for supplmenting an historical venue in a modern angle, meanwhile modern enough to stand out convincingly in the context of contemporary architecture.

## **LINN** bench

### **FEATURES**

Elegant and graceful, suitable for various environments. Excellent seating comfort achieved by special profiling of wood.

The various lengths available enable the creation of rhythm and functionality in different installation settings.

The armrests and the height of the seating consider seniors and people with restricted mobility.

To ensure the longevity of the products in the demanding public outdoor environment, careful consideration has foremost been given to the selection of wood thicknesses and the radiuses of the wood edges.

EXTERY quality without compromise-harmonious design, carefully selected materials and engineering considered to the last detail.



### WOOD

The wood selection includes double layer oil coated knot-free thermo-treated ash and tropical wood. Tropical wood has no top coat.





Thermotreated ash (oiled)

Tropical wood

### METAL

The steel frame is available in resilient AISI 316 stainless steel or hot-dip galvanized and powder coated finish. The hot-dip galvanizing is done according to ISO 1461:2009 standard.



Stainless steel

RAL recommendation by designer:





RAL 7016 RAL 7039 + graffiti protection

Antique silver

### Freestanding on a firm base.

**INSTALLATION** 

Material marking in product code: thermotreated ash

Example of stainless steel frame with

tropical wood

stainless steel

tropical wood: LIN180ss-t

a-

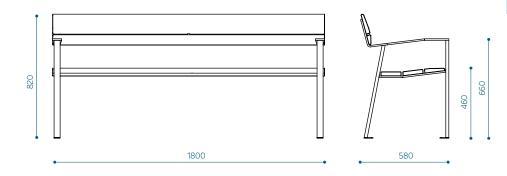
t-

SS-

Anchored to a firm foundation.

### DIMENSIONS

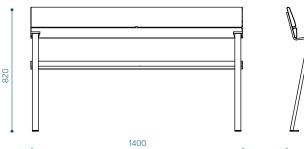
Linn bench, 1800 -LIN180 LIN180ss

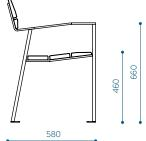


## LINN bench

### VARIATIONS

Linn bench, 1400 -LIN140 LIN140ss



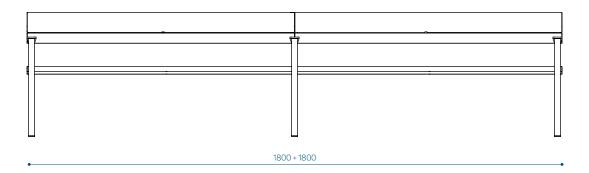


Material marking in product code: a- thermotreated ash t- tropical wood

ss- stainless steel

Example of stainless steel frame with tropical wood: LIN180ss-t

#### Linn bench, 1800 extendable -LIN180-02 LIN180ss-02



Linn bench, 1400 extendable -LIN140-02 LIN140ss-02

